
WATER WALL - EARLY YEARS







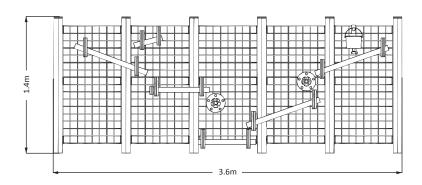
All metal is powder coated steel, which gives a smooth durable clean finish.

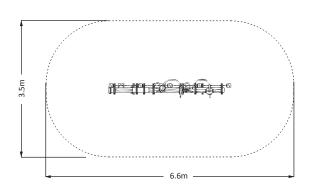


Fastenings are tamper-proof or capped with secure custom-made plastic tamper proof covers. All footholds have a slip-resistant surface.



High specification, selfcoloured, co-extruded polyethylene panels. This material is extremely durable, will not fade in sunshine, it is unaffected by moisture, will not delaminate.





WATER WALL - PARTS





x 28 HOOKS



WATERWHEEL

× | LEFT

× | RIGHT



× 6 DAMS



× 2 BUCKET WITH VALVE



× 4 END COVER



× I PLASTIC CONTAINER



× 3 FUNNELS



PLASTIC HOSE

x 2 @ 800mm

x 2 @ 400mm

x 2 @ 200mm

WATER - CHANNELS

WATER WALL - EARLY YEARS



× 4 @ 800mm

× 5 @ 600mm

× 5 @ 400mm

WATER WALL - VISUALS



