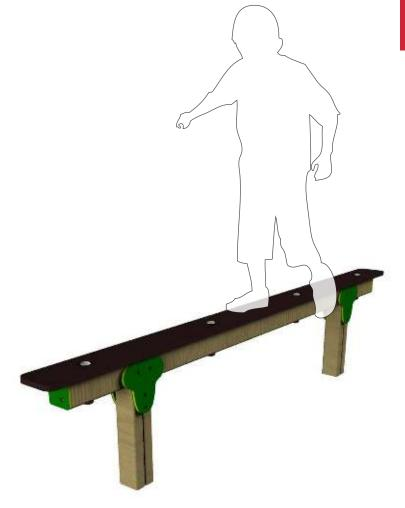
BALANCE BEAM



FFH: 0.5m MIN. AREA: 17m²





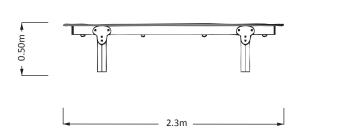
Floors and Ramps Birch plywood exterior panels with a dense, rough 'wire-mesh' pattern surface to provide a slip-resistant finish.

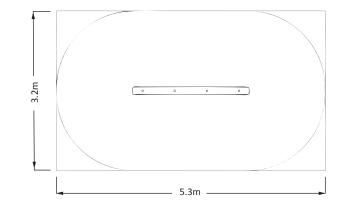


Fastenings are tamperproof or capped with secure custom-made plastic tamper proof covers. All footholds have a slip-resistant surface.



All our timbers are pressure treated with a chrome-free and arsenic-free preservative which protects against decay and insect attack for 20 years.





1.5m