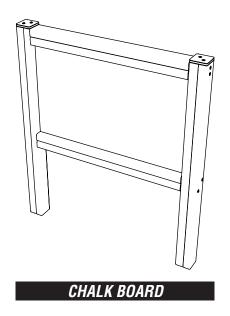
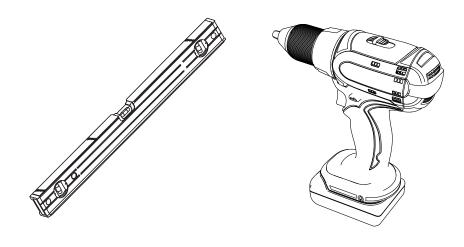
# NUR111 - CHALK BOARD Installation Instructions REF: NUR111 - CHALK BOARD pg 1 of 5 08/02/2017 - KB

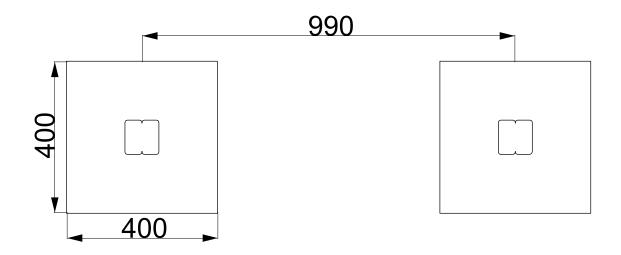
# PARTS REQUIRED

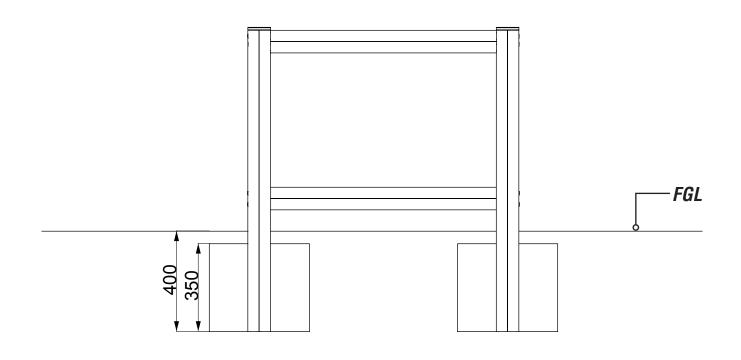


## **TOOLS REQUIRED**



REF: NUR111 - CHALK BOARD





REF: NUR111 - CHALK BOARD

### **INSTALLATION INSTRUCTIONS**



### INSTALL NUR111 INTO THE GROUND

